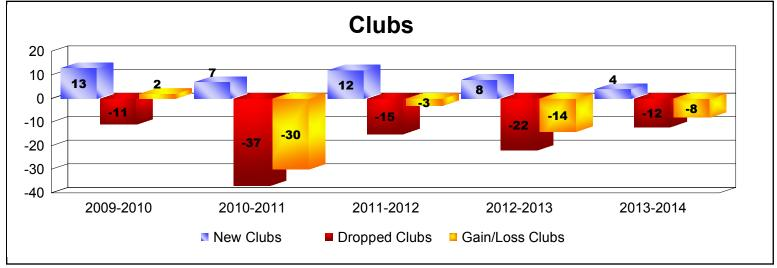
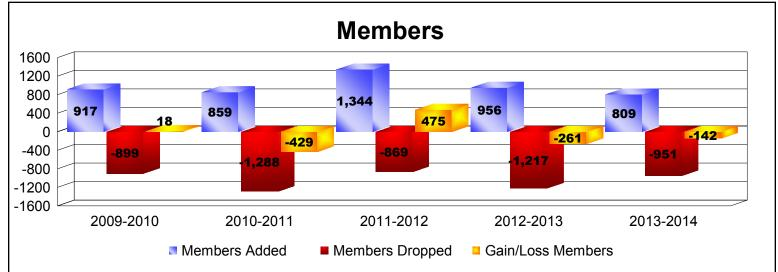
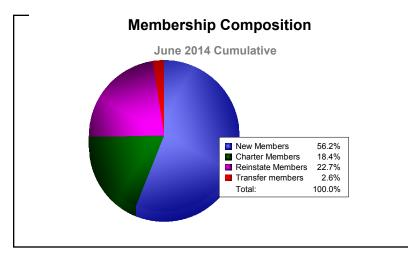
District 321 F

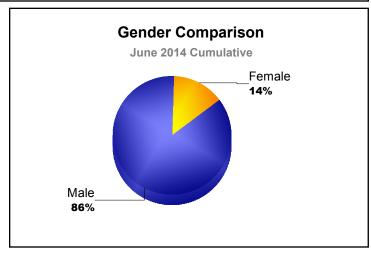
As of June 2014 Cumulative

Year	New Clubs	Dropped Clubs	Gain/ Loss Clubs	New Members	Charter Members	Reinstate Members	Transfer Members	Total Member Added	Total Members Dropped	Gain/ Loss Members
2009-2010	13	-11	2	547	306	59	5	917	-899	18
2010-2011	7	-37	-30	419	157	264	19	859	-1288	-429
2011-2012	12	-15	-3	790	309	224	21	1344	-869	475
2012-2013	8	-22	-14	561	184	186	25	956	-1217	-261
2013-2014	4	-12	-8	455	149	184	21	809	-951	-142
Average	9	-19	-11	554	221	183	18	977	-1045	-68









MBR0065 Page 1 of 1 9/2/2014 12:30:24PM